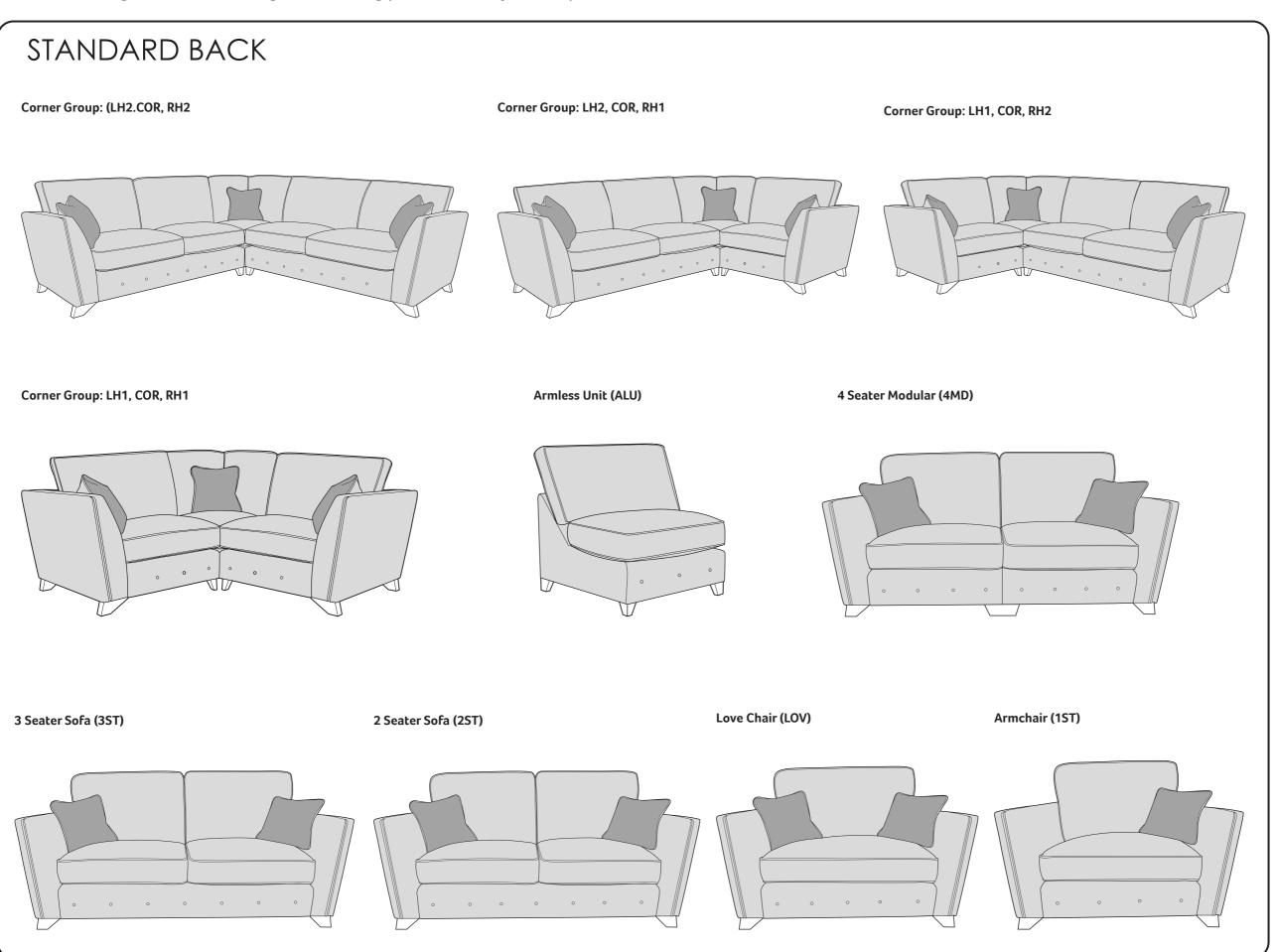


Pandora Collection

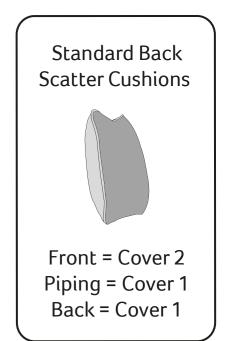


PANDORA COVER GUIDE - STANDARD BACK

Please use this guide when ordering the following pieces to clarify cover options.



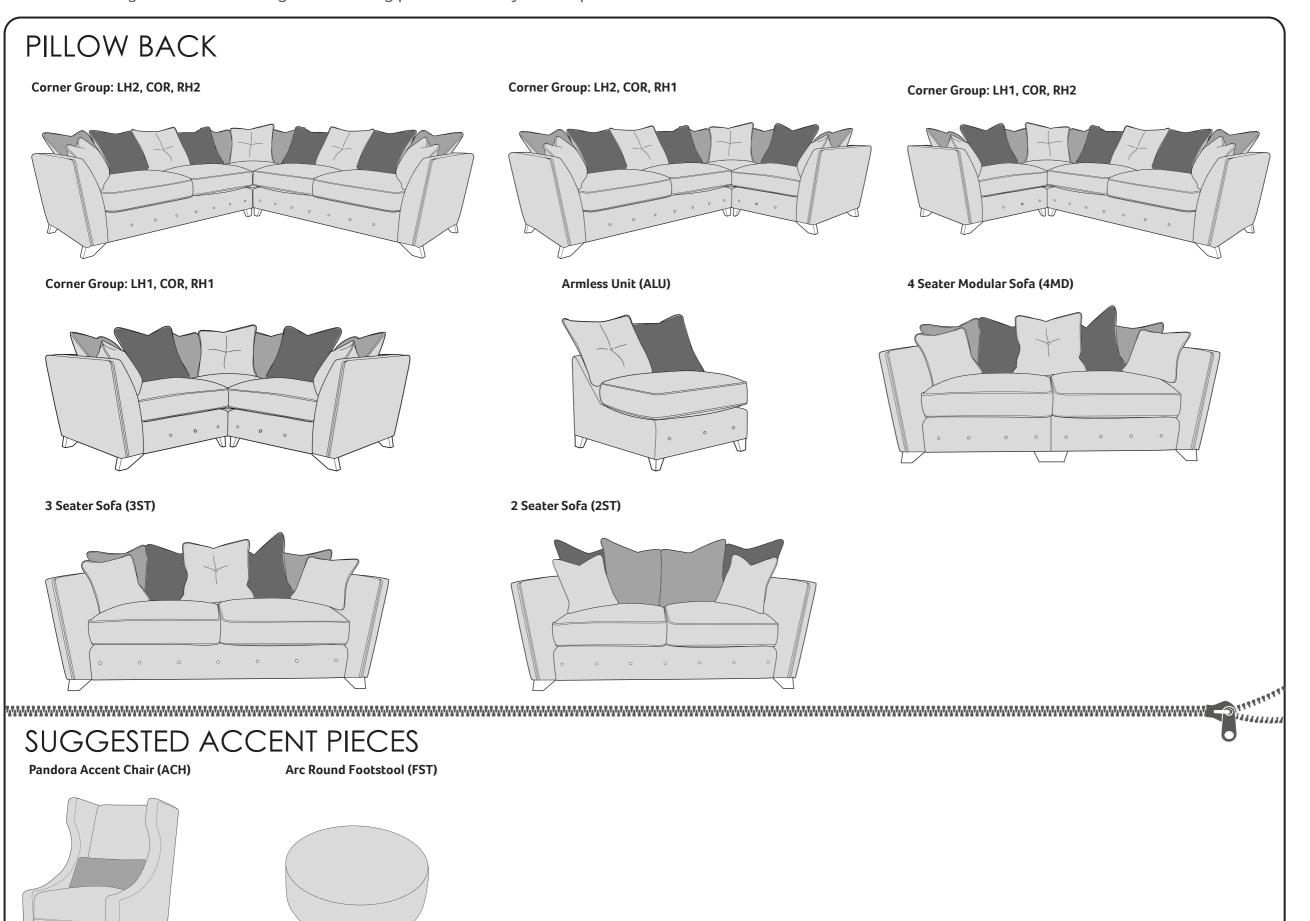






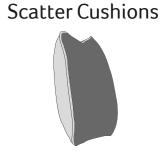
PANDORA COVER GUIDE - PILLOW BACK

Please use this guide when ordering the following pieces to clarify cover options.









Pillow Back

Front = Cover 3
Piping = Cover 1
Back = Cover 1



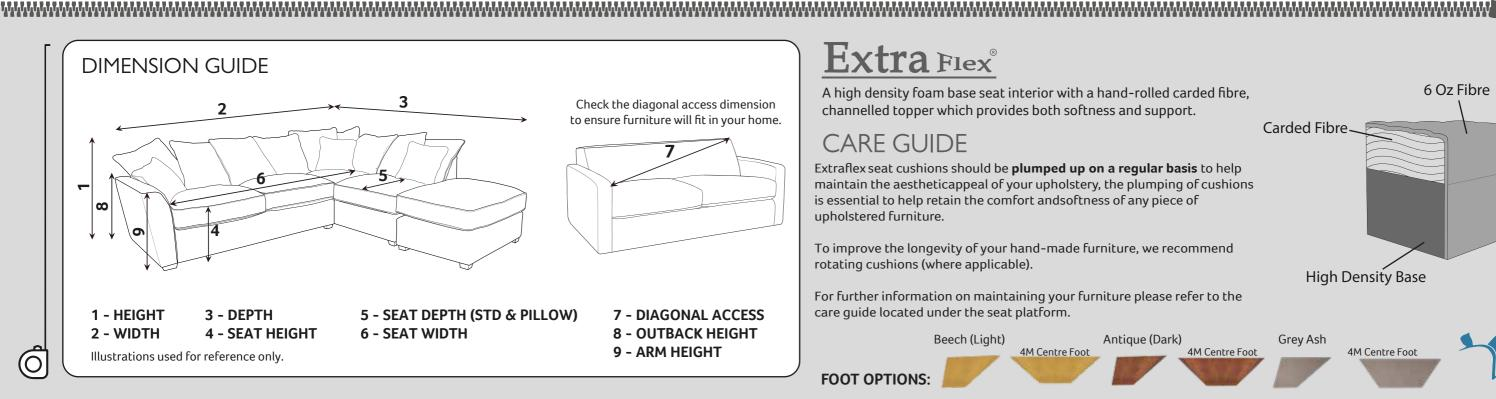
PANDORA DIMENSIONS (CM)

	HEIGHT	WIDTH	DEPTH	SEAT	SEAT DEPTH	SEAT DEPTH	SEAT	ACCESS	OUTBACK	ARM	MEIGHT (VC)	DULI OLIV DA CIVALUNADED	SCATTER
AVAILABLE PIECES	1	2	3	HEIGHT 4	(STD) 5	(PIL) 5	WIDTH 6	DIAGONAL 7	HEIGHT 8	HEIGHT 9	WEIGHT (KG)	PILLOW BACK NUMBER	CUSHIONS
LH2, COR, RH2 CORNER GROUP	97	286	286	55	57	54	N/A	N/A	74	74	134	11 (x3 cover 1 / x4 cover 2 / x4 cover 3)	2 (PIL Back) 3 (STD Back)
LH2, COR, RH1 CORNER GROUP or LH1, COR, RH2 CORNER GROUP	97	286	200	55	57	54	N/A	N/A	74	74	116	9 (x2 cover 1 / x4 cover 2 / x3 cover 3)	2 (PIL Back) 3 (STD Back)
LH1, COR, RH1 CORNER GROUP	97	200	200	55	57	54	N/A	N/A	74	74	94	7 (x1 cover 1 / x4 cover 2 / x2 cover 3)	2 (PIL Back) 3 (STD Back)
LH2/RH2 UNIT	97	189	97	55	57	54	169	212	74	74	52	4 (x1 cover 1 / x1 cover 2 / x2 cover 3)	1
LH1/RH1 UNIT	97	103	97	55	57	54	83	141	74	74	34	2 (x1 cover 2 / x1 cover 3)	1
CORNER UNIT (COR)	97	97	97	55	57	54	N/A	137	74	N/A	30	3 (x1 cover 1 / x2 cover 2)	1 (STD Back)
ARMLESS UNIT (ALU)	97	80	97	55	57	54	N/A	125	74	N/A	25	2 (x1 cover 1 / x1 cover 3)	N/A
4ML/4MR UNIT	97	132	97	55	57	54	111	164	74	74	41	3 (x1 cover 1 / x1 cover 2 / x1 cover 3) and 2 (x1 cover 2 / x 1 cover 3)	1
4 SEATER MODULAR SOFA (4MD)	97	264	97	55	57	54	222	281	74	74	82	5 (x1 cover 1 / x2 cover 2 / x2 cover 3)	2
3 SEATER SOFA (3ST)	97	210	97	55	57	54	170	230	74	74	71	5 (x1 cover 1 / x2 cover 2 / x2 cover 3)	2
2 SEATER SOFA (2ST)	97	186	97	55	57	54	143	210	74	74	66	4 (x2 cover 2 / x2 cover 3)	2
LOVE CHAIR (LOV)	97	142	97	55	57	54	99	172	74	74	59	N/A	2
ARMCHAIR (1ST)	97	109	97	55	57	54	69	146	74	74	50	N/A	1
ACCENT PIECES													
PANDORA ACCENT CHAIR (ACH)	111	82	102	43	48	N/A	60	127	N/A	45	37	N/A	1 BOLSTER
ARC ROUND FOOTSTOOL (FST)	33	97	97	N/A	N/A	N/A	N/A	N/A	N/A	N/A	22	N/A	N/A

^{*} Hardwood & composite board frame.



^{*} Elasticated back webbing.



Extra Flex®

A high density foam base seat interior with a hand-rolled carded fibre, channelled topper which provides both softness and support.

CARE GUIDE

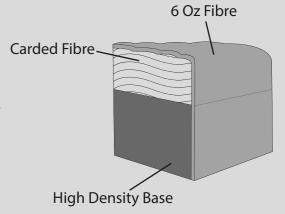
FOOT OPTIONS:

Extraflex seat cushions should be plumped up on a regular basis to help maintain the aestheticappeal of your upholstery, the plumping of cushions is essential to help retain the comfort andsoftness of any piece of upholstered furniture.

To improve the longevity of your hand-made furniture, we recommend rotating cushions (where applicable).

For further information on maintaining your furniture please refer to the care guide located under the seat platform.

Antique (Dark)



4M Centre Foot



^{*} Dowelled, screwed, glued & stapled joinery.

^{*} Light, Dark & Grey Ash Wood foot options.

^{*} Feather filled scatter cushions included.

^{*} ExtraFlex high comfort seat cushions.

^{*} Fibre filled backs for added comfort.